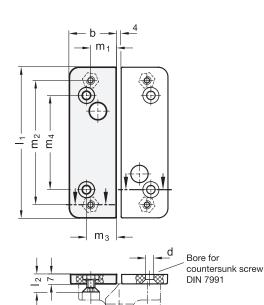
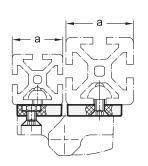
Mounting Plates

for Hinges GN 239.6 / GN 239.7



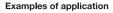


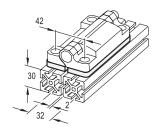












O	2								
I ₁	m ₃	a Profile cross-section	b	d For screw	l ₂ For GN 239.6 (with switch)	For GN 239.7 * (without switch)	m ₁	m ₂	m ₄
110	14	30	28	M 6	12	14	19	91	73
110	16,5	35	28	M 6	12	14	19	91	72
110	19	40	28	M 6	12	14	19	91	70,6
110	21	45	34	M 6	12	14	19	91	69
110	24	50	34	M 6	12	14	19	91	69

* only usable for GN 239.7-60-110

Specification

Plastic

Technopolymer (Polyamide PA-HP)

- Glass fiber reinforced
- Temperature resistant up to 130 °C
- Black, matte finish
- Srews / Nuts Stainless steel AISI 304
- Plastic Characteristics → Page 2158
- Stainless Steel Characteristics → Page 2166
- RoHS

Information

Mounting plates GN 239.8 allow the installation of hinges GN 239.6 \dots and 239.7-60-110 if the required spacing of the installation bore holes differs from the spacing of the hinge.

Their use is necessary if the unit is to be mounted on profile systems.

The required quantity of the mounting plates must be ordered depending on the desired installation spacing m_3 . Two nuts and the appropriate countersunk screws are included.

see also...

- Product Family Standard Parts for Profile Systems → Page 18
- Assembly Sets for Profile Systems 30 / 40 GN 965 → Page 2086
- Assembly Sets for Profile Systems 30 / 40 / 45 GN 968 → Page 2096

How to order		I ₁
GN 239.8-110-24	2	m_3