

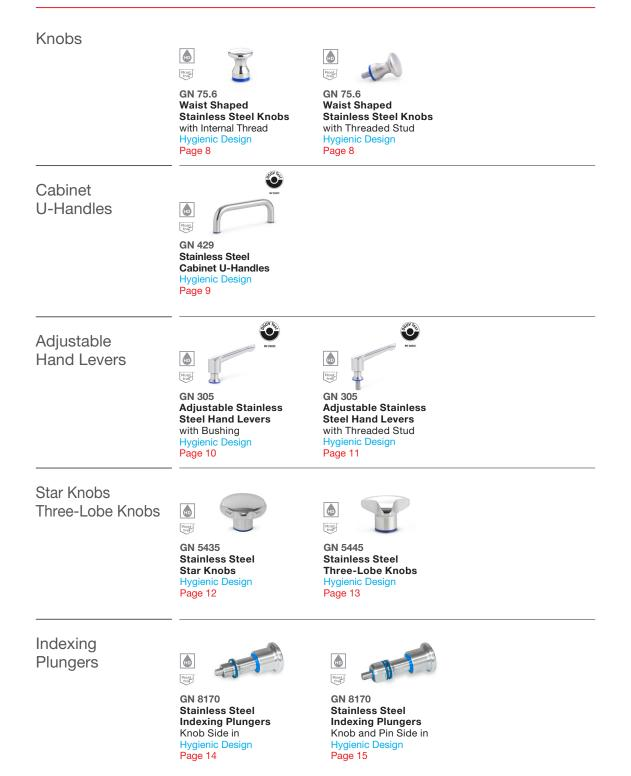
Hygienic Design

Standard Parts Especially for the Use in Hygienically Sensitive Areas

Standard Parts. Ganter.

Product Family Hygienic Design





Product Family Hygienic Design

HD

Rost



Screws Nuts



GN 1580 Stainless Steel Nuts Hygienic Design Page 16



GN 1580 Stainless Steel Screws Hygienic Design Page 17



GN 1581 Stainless Steel Screws Low-Profile Head Hygienic Design Page 18



GN 1582 Stainless Steel Screws with Recessed Stud for Loss Protection Hygienic Design Page 19

Latches



GN 1150 Stainless Steel Latches Operating Side in Hygienic Design Page 20



GN 1150 Stainless Steel Latches Operating and Latch Arm Side in Hygienic Design Page 22

Leveling Feet Cover Sleeves



GN 20 Stainless Steel Leveling Feet without Mounting Holes Hygienic Design Page 24



GN 20 Stainless Steel Leveling Feet with Mounting Holes Hygienic Design Page 26



GN 20.1 Stainless Steel Cover Sleeves Hygienic Design Page 28

HD

Rost

Sealing Rings





Hygienic Design

Maximum hygiene is a fundamental requirement, not only where food is produced. Hygiene also plays an increasing role in other industrial areas, from the pharmaceutical industry to the manufacture of paints and dyes. Nowadays a major issue is the manufacture of products without added preservatives or with as few added preservatives as possible—while still achieving a long shelf life. However, this can only be achieved in a production environment in which all risks of contamination with microorganisms or dirt are excluded. For plant construction, this means that all components, elements, as well as surfaces, must be designed accordingly. Contaminants must not accumulate and must be easy to remove.

Ganter Has Solutions

Since even the smallest weak spots can contaminate entire production lines, Ganter decided to develop a special series of Standard Parts that meet the high requirements of the EHEDG and the 3-A Sanitary Standards, Inc.

The Hygienic Design Product Family

All Standard Parts of the "Hygienic Design" product family are labeled with the HD icon. They combine high surface quality, freedom from dead spaces, non-scooped outer surfaces, and sealed bolting areas. A sealing concept based on FEM calculations ensures reliable contact pressure after installation. HD

Hygienic Design also means that the time and material needed for regular cleaning is significantly reduced—which also noticeably lowers operating costs.





Design Requirements for Hygienic Design

Material

- Non-rusting stainless steels
- FDA and EU compliant plastics and elastomers

Surfaces

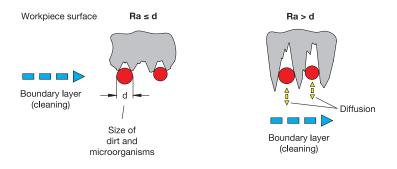
- Surfaces must be able to be cleaned
- Steps due to appliance configurations which are not aligned must be avoided
- Seals must be designed so that no gaps occur
- O-ring grooves must be hygienically designed
- Contact with the product to be manufactured must be ruled out
- Corners should preferably have a radius of 6 mm or more

Design / Geometry

The interior and exterior areas of all appliances, components or piping must be self-draining or be able to be drained and easy to clean.

Surface properties and roughness

Easy to clean with Ra < 0.8 µm



Design Principles for Hygienic Design

EHEDG

- European Hygienic Engineering & Design Group
- Non-profit European consortium of machine and food manufacturers
- as well their suppliers, research institutes, universities and government health agencies
- Approximately 45 guidelines
- Examination of products and issue of certificates

3-A Sanitary Standards, Inc.

- Non profit and independent association in the USA
- Three interest groups: Public and governmental health agencies, machine and food manufacturers
- Over 70 Sanitary Standards
- Examination of designs and processes, issue of certificates

Principles

Seals, Design



Seals

For the standard parts which are listed in Hygienic Design, seals have the central function of protecting dead spaces, gaps and cracks from the penetration of cleaning fluids or product residues.

For this, a defined pre-tension or pressing of the seals and wipers is necessary for a reliable and permanent seal in the installed condition. Within the Hygienic Design product family, seal installation spaces and seal cross sections are calculated and designed with simulation software, so that the necessary surface compression is achieved on installation and the seal material is not subjected to excess pressure.

A fundamental differentiation can be made between static and moving seals:

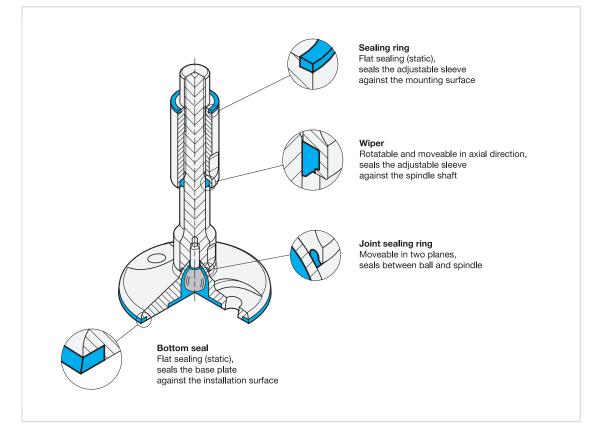
During assembly, the **static seals** in the design example shown below are tightened to the mounting surface at the top (**sealing ring**) and to the contact surface at the bottom (**bottom seal**). It should be ensured that all surfaces which make contact with the seal have a surface finish of at least R_a 0.8 µm.

The **moving seals** on the adjustable sleeve (**wiper**) and the ball joint (**joint sealing ring**) of the foot are designed so that they allow adjustment in both height and angle. With these too, the installation space together with the cross section of the seal ensures a gap-free, pre-tensioned seal.

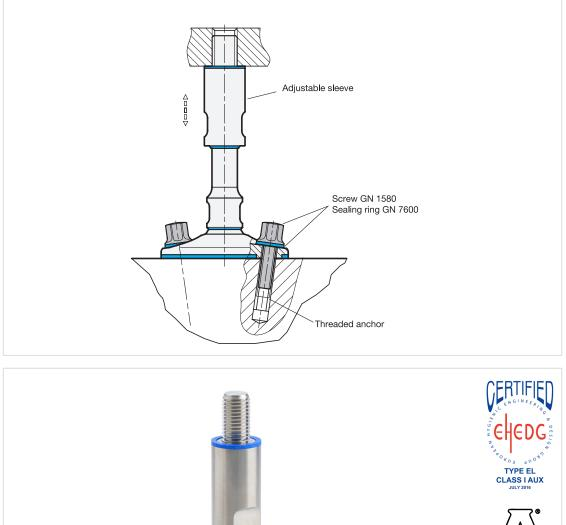
Depending on the version and the type of use, it may be the case that seals may need to be replaced in case of damage or for preventative maintenance. For this, Ganter supplies the relevant seals as spare parts or offers these under **GN 7600** (\rightarrow Page 29) as standard parts.

Application Example

The illustrated design of the GN 20 Hygienic Design leveling foot shows how the various seal configurations are arranged.





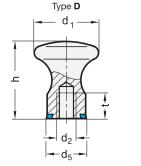


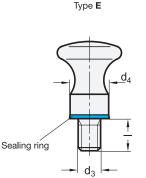




GN 75.6











- D With internal thread
- E With threaded stud

V	2	2					
d ₁	d ₂ Type D	d 3 Type E	d ₄	d ₅	h	Length I	t Min.
20	M 5	M 5	14	14,8	24	10	7
25	M 6	M 6	16	16,8	29	12	9
32	M 8	M 8	18	18,8	37	14	12

Specification

- Stainless steel AISI 316 L
- Matte finish (Ra < 0,8 μm)
- Polished finish (Ra < 0,8 μ m) PL
- Sealing ring
 - H-NBR H Temperature resistant -25 °C to +150 °C - EPDM E
 - Temperature resistant -40 °C to +120 °C - Blue
 - Hardness 85 ±5 Shore A
 - FDA compliant
- Elastomer Characteristics → Page 2158
- Stainless Steel Characteristics → Page 2166
- RoHS

Information

4

МТ

5

Waist shaped stainless steel knobs GN 75.6 are intended for use in hygiene areas. The sealed mounting surface enables mounting without dead spaces; the impervious geometry in combination with the high quality finish prevents the accumulation of dirt and facilitates cleaning.

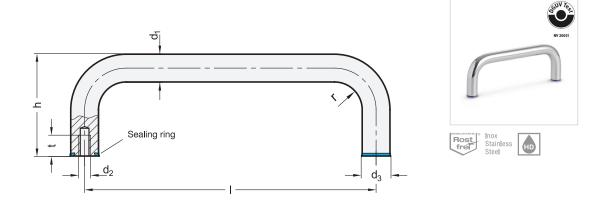
Waist shaped stainless steel knobs GN 75.6 have a compact and timeless design.

see also ...

• Sealing Rings Hygienic Design GN 7600 → Page 29

How to order	1	d ₁
	2	d ₃ (d ₂)
	3	Туре
GN 75.6-25-M6-E-MT-H	4	Finish
	5	Material (Sealing ring)







2

d ₁	Length I $\pm 0,5$		d ₂	d ₃	h	r	t Min.
12	125	160	M 5	12,8	51	14	12
16	160	200	M 6	16,8	59	18	12

Specification

- Stainless steel
 AISI 316 L
- Matte finish (Ra < 0.8 μm) MT

1

A4

- Polished finish (Ra < 0.8 μ m) PL
- Sealing ring
- H-NBR H Temperature resistant -25 °C to +150 °C - EPDM E
- Temperature resistant -40 °C to +120 °C Blue
- Hardness 85±5 Shore A
- FDA compliant
- Load Rating Information → Page 2106
- Elastomer Characteristics → Page 2158
- Stainless Steel Characteristics → Page 2166
- RoHS

4 5 Information

Stainless steel cabinet U-handles GN 429 are intended for use in hygiene areas. The sealed mounting surfaces enable fastening without dead spaces. The high quality finish prevents adherence of dirt and facilitates cleaning.

Due to the manufacturing process, **special designs** can be supplied even in relatively small quantities.

In contrast to the MT finish, the PL finish is also certified according to the DGUV Test.

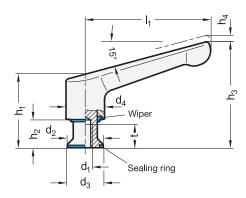
see also ...

• Sealing Rings Hygienic Design GN 7600 → Page 29

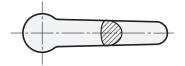
How to order	1	Material
	2	d ₁
	3	Length I
	4	Finish
GN 429-A4-12-160-MT-H	5	Material (Sealing ring)

Highlights - Standard Parts in Hygienic Design | Page 9









Ų	2								
I ₁	d ₁	d ₂	d ₃	d4	h ₁	h ₂	h ₃	h ₄ Stroke	t Min.
63	M 6	14	14,8	19	43,8	16,3	60,1	2,5	10
63	M 8	18	18,8	19	45,8	18,3	62,1	2,5	12
78	M 8	18	18,8	24	49,3	16,5	69,3	3	12
78	M 10	22	22,8	24	51,3	18,5	71,3	3	15

Specification

Handle

- Stainless steel precision casting
- AISI CF-8
- Polished finish (Ra < 0,8 μ m) PL
- Threaded bushing Stainless steel AISI 304
- Sealing ring / Wiper
- H-NBR
- Blue
- Temperature resistant -25 °C to +150 °C
- Hardness 85±5 Shore A
- FDA compliant
- Elastomer Characteristics → Page 2158
- Stainless Steel Characteristics → Page 2166
- RoHS

4 Information

3

н

Adjustable hand levers GN 305 with solid stainless steel handle are intended for use in hygiene areas. The sealed mounting surface enables fastening without dead spaces. The high quality finish as well as the impervious exterior surfaces prevent adherence of dirt and facilitate cleaning.

Adjustable hand levers are ideal whenever parts have to be clamped in a confined space or in a particular lever position.

The threaded insert is moveably attached to the handle with serrations. When pulling the handle, the serration frees itself and can be re-located into any required position. Engagement is achieved by releasing the lever.

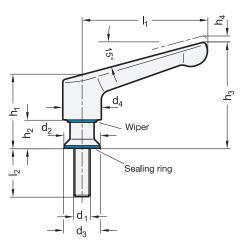
see also...

- Sealing Rings Hygienic Design GN 7600 → Page 29
- Stainless Steel Star Knobs Hygienic Design GN 5435 → Page 12
- Stainless Steel Three Knob Handles Hygienic Design GN 5445

→ Page 13

How to order	1	l ₁
	2	d ₁
	3	Finish
GN 305-63-M8-PL-H	4	Material (Sealing ring)









Ų	2	3											
I ₁	d ₁	I ₂					d ₂	d ₃	d ₄	h ₁	h ₂	h ₃	h 4 Stroke
63	M 6	12	16	20	25	32	14	14,8	19	43,8	16,3	60,1	2,5
63	M 8	12	16	20	25	32	18	18,8	19	45,9	18,3	62,1	2,5
78	M 8	12	16	20	25	32	18	18,8	24	49,3	16,5	69,3	3
78	M 10	16	20	25	32	-	22	22,8	24	51,3	18,5	71,3	3

Specification

Handle

- Stainless steel precision casting
- AISI CF-8
- Polished finish (Ra < 0,8 μm) PL
- Threaded stud
- Stainless steel AISI 304

 Sealing ring / Wiper
- H-NBR
- Blue
- Temperature resistant -25 °C to +150 °C
- Hardness 85±5 Shore A
- FDA compliant
- Elastomer Characteristics → Page 2158
- Stainless Steel Characteristics → Page 2166
- RoHS

Information

4

5

н

Adjustable hand levers GN 305 with solid stainless steel handle are intended for use in hygiene areas. The sealed mounting surface enables fastening without dead spaces. The high quality finish as well as the impervious exterior surfaces prevent adherence of dirt and facilitate cleaning.

Adjustable hand levers are ideal whenever parts have to be clamped in a confined space or in a particular lever position.

The threaded insert is moveably attached to the handle with serrations. When pulling the handle, the serration frees itself and can be re-located into any required position. Engagement is achieved by releasing the lever.

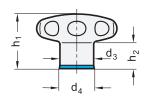
see also ...

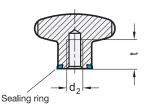
- Sealing Rings Hygienic Design GN 7600 → Page 29
- Stainless Steel Star Knobs Hygienic Design GN 5435 → Page 12
- Stainless Steel Three Knob Handles Hygienic Design GN 5445

→ Page 13

How to order	1	l ₁
	2	d ₁
	3	l ₂
	4	Finish
GN 305-78-M10-20-PL-H	5	Material (Sealing ring)

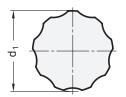












V	2					
d ₁	d ₂	d ₃	d ₄	h ₁	h ₂	t min.
40	M 6	18	18,8	30,5	15	12
40	M 8	18	18,8	30,5	15	15
50	M 8	21	21,8	34	17	15
50	M 10	21	21,8	34	17	18

Specification

Stainless steel

- AISI 316 L
- Matte finish (Ra < 0,8 μ m) MT
- Polished finish (Ra < 0,8 $\mu m)$ \qquad PL
- Sealing ring
 - H-NBR H Temperature resistant -25 °C to +150 °C - EPDM E
 - Temperature resistant -40 °C to +120 °C Blue
 - Hardness 85±5 Shore A
- FDA compliant
- Elastomer Characteristics → Page 2158
- Stainless Steel Characteristics → Page 2166
- RoHS

Information

34

Stainless steel star knobs GN 5435 are intended for use in hygiene areas. The sealed mounting surface enables fastening without dead spaces. The high quality finish and the large corner radii prevent adherence of dirt and facilitate cleaning.

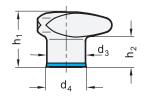
see also ...

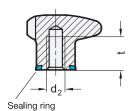
- Sealing Rings Hygienic Design GN 7600 → Page 29
- Adjustable Stainless Steel Hand Levers Hygienic Design GN 305

→ Page 10 / 11

How to order	1	d ₁
	2	d ₂
	3	Finish
GN 5435-40-M8-PL-H	4	Material (Sealing ring)

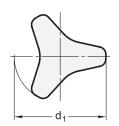












Ų	2					
d ₁	d ₂	d ₃	d ₄	h ₁	h ₂	t min.
40	M 6	18	18,8	26	15	12
40	M 8	18	18,8	26	15	15
50	M 8	21	21,8	30	17	15
50	M 10	21	21,8	30	17	18

Specification

Stainless steel

- AISI 316 L
- Matte finish (Ra < 0,8 μ m) MT
- Polished finish (Ra < 0,8 $\mu m)$ \qquad PL
- Sealing ring
- H-NBR H Temperature resistant -25 °C to +150 °C - EPDM E
- Temperature resistant -40 °C to +120 °C Blue
- Hardness 85±5 Shore A
- FDA compliant
- Elastomer Characteristics → Page 2158
- Stainless Steel Characteristics → Page 2166
- RoHS

Information

3

4

Stainless steel three-lobe knobs GN 5445 are intended for use in hygiene areas. The sealed mounting surface enables fastening without dead spaces. The high quality finish as well as the large corner radii and closed surfaces prevent adherence of dirt and facilitate cleaning.

see also ...

- Sealing Rings Hygienic Design GN 7600 → Page 29
- Adjustable Stainless Steel Hand Levers Hygienic Design GN 305

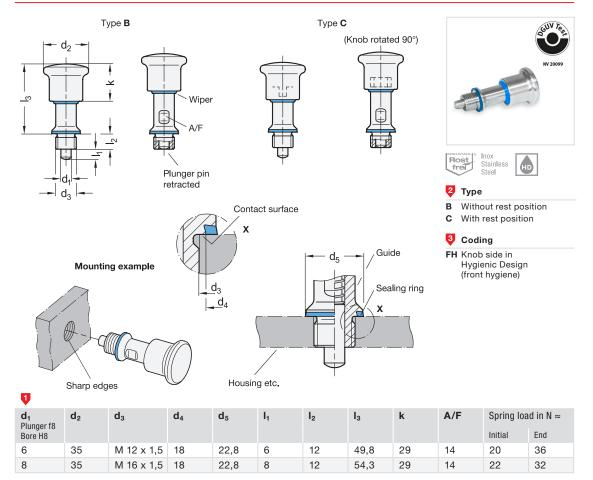
→ Page 10 / 11

How to order	1	d ₁
	2	d ₂
	3	Finish
GN 5445-40-M8-PL-H	4	Material (Sealing ring)

Stainless Steel Indexing Plungers

Knob Side in Hygienic Design (Front Hygiene)





Specification

- Stainless steel
- AISI 316
- Plunger pin case hardened
- Spring
- Stainless steel AISI 316Ti
- Seals, blue, FDA compliant Temperature resistant -25 °C to +110 °C
 - Sealing ring
 H-NBR, hardness 85 ±5 Shore A
 Wiper
 - TPU, hardness 95 ±5 Shore A
- All moving parts lubricated with FDA compliant grease
- Load Rating Information → Page 2152
- ISO Fundamental Tolerances → Page 2151
- Elastomer Characteristics → Page 2158
- Stainless Steel Characteristics → Page 2166
- RoHS

Information

4

н

Stainless steel indexing plungers GN 8170 are intended for use in hygienic areas and meet hygiene requirements on the knob side (front hygiene). Wipers between the knob and the guide as well as the sealing ring between the guide and the housing keep the locking mechanism on the knob side leak-tight. At the same time, the high surface quality (Ra < 0,8 μ m) and dead-space-free mounting prevent dirt from adhering and facilitate cleaning.

Indexing plungers with a rest position (Type C) are used for such applications where the plunger has to stay in its retracted position. In that case, the knob is retracted and afterwards turned by 90°. A notch keeps the plunger in this position.

Mounting holes and through-holes in the housing must be at a right angle, free of burrs and without a chamfer. This ensures that the sealing rings will function properly.

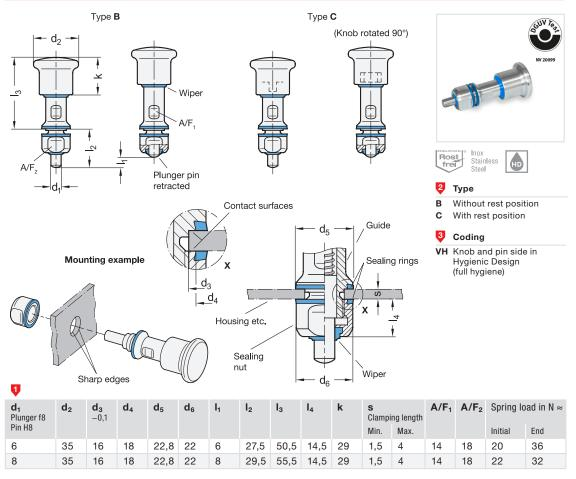
The stainless steel indexing plungers GN 8170 are certified according to DGUV Test.

How to order	1	d ₁
	2	Туре
	3	Coding
GN 8170-8-C-FH-H	4	Material (Sealing ring)

Stainless Steel Indexing Plungers



Knob and Pin Side in Hygienic Design (Full Hygiene)



Specification

- Stainless steel
- AISI 316
- Plunger pin case hardened
- Spring
- Stainless steel AISI 316Ti
- Seals, blue, FDA compliant Temperature resistant -25 °C to +110 °C
- Sealing rings
 H-NBR, hardness 85 ±5 Shore A
 Wiper
- TPU, hardness 95 ±5 Shore A
- All moving parts lubricated with FDA compliant grease
- Load Rating Information → Page 2132
- ISO Fundamental Tolerances → Page 2151
- Elastomer Characteristics → Page 2158
- Stainless Steel Characteristics → Page 2166
- RoHS

Information

4

н

Stainless steel indexing plungers GN 8170 are intended for use in hygienic areas, and with their additional sealing nuts, they meet hygiene requirements on the knob and pin sides (complete hygiene). Wipers between knob and guide and between guide and pin as well as sealing rings on the guide and sealing nut keep the locking mechanism leak-tight. At the same time, the high surface quality (Ra < 0.8 μ m) and dead-space-free mounting prevent dirt from adhering and facilitate cleaning.

Indexing plungers with a rest position (Type C) are used for such applications where the plunger has to stay in its retracted position. In that case, the knob is retracted and afterwards turned by 90° . A notch keeps the plunger in this position.

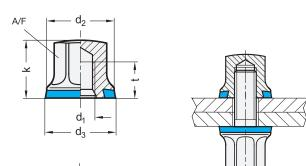
Through-holes in the housing must be at a right angle, free of burrs and without a chamfer. This ensures that the sealing rings will function properly.

The stainless steel indexing plungers GN 8170 are certified according to DGUV Test.

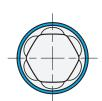
How to order	1	d ₁
	2	Туре
	3	Coding
GN 8170-6-B-VH-H	4	Material (Sealing ring)



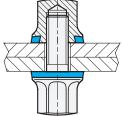








2





d ₁	d ₂	d ₃	k	t Min.	A/F
M 4	11	11,8	9,5	6	7
M 5	12	12,8	10	6	8
M 6	14	14,8	12	7,5	10
M 8	18	18,8	14,5	9,5	13
M 10	21	21,8	18	12	16

Specification

Stainless steel

- AISI 316 L
- Matte finish (Ra < 0,8 µm) ΜТ
- Polished finish (Ra < 0,8 µm) PL
- · Sealing ring
 - H-NBR Н Temperature resistant -25 °C to +150 °C - EPDM Е
- Temperature resistant -40 °C to +120 °C - Blue
- Hardness 85 ±5 Shore A
- FDA compliant

Elastomer Characteristics → Page 2158

- Stainless Steel Characteristics → Page 2166
- RoHS

Information 3

Stainless steel nuts GN 1580 with H-NBR sealing ring are certified according to EHEDG guidelines and are therefore ideal for use in hygienic areas. The sealed mounting surface enables components to be mounted without dead spaces. The high quality finish as well as the large corner radii and closed surfaces prevent adherence of dirt and facilitate cleaning.

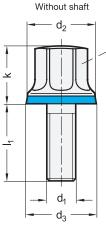
- Stainless Steel Leveling Feet Hygienic Design GN 20 (with Mounting Holes) → Page 26
- Sealing Rings Hygienic Design GN 7600 → Page 29

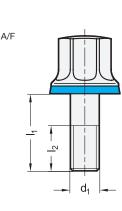
How to order (H-NBR sealing ring)	1	d ₁		
1 2 3	2	Finish		
GN 1580-M10-MT-H	3	Material (Sealing ring)		
How to order (EPDM sealing ring)	1	d ₁		
1 2 3	2 Finish			
GN 1580-M10-PL-E	3	Material (Sealing ring)		

Stainless Steel Screws

G Ganter Norm®

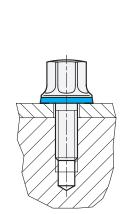
Hygienic Design





2

With shaft









9

•	•				•							
d ₁	l ₁ without sh	aft			with shaft			d ₂	d ₃	k	l ₂	sw
M 4	8	12	-	-	16	-	-	11	11,8	9,5	14	7
M 5	10	16	-	-	20	-	-	12	12,8	10	16	8
M 6	12	16	20	25	30	-	-	14	14,8	12	18	10
M 8	16	20	25	30	40	-	-	18	18,8	14,5	22	13
M 10	20	25	30	-	40	50	-	21	21,8	18	26	16
M 12	25	30	-	-	40	50	60	25	25,8	21	30	18
M 16	30	40	-	-	50	60	70	32	32,8	26	38	24

Specification

- Stainless steel
 - AISI 316 L
 - Matte finish (Ra < 0,8 μ m) MT
- Polished finish (Ra < 0,8 μ m) PL
- Sealing ring
 - H-NBR H Temperature resistant -25 °C to +150 °C - EPDM E
 - Temperature resistant -40 °C to +120 °C - Blue
 - Hardness 85 ±5 Shore A
 - FDA compliant
- Elastomer Characteristics → Page 2158
- Stainless Steel Characteristics → Page 2166
- RoHS

Information

3

4

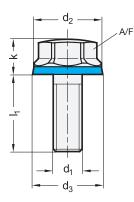
Stainless steel screws GN 1580 with H-NBR sealing ring are certified according to EHEDG guidelines and are therefore ideal for use in hygienic areas. The sealed mounting surface enables components to be mounted without dead spaces. The high quality finish as well as the large corner radii and closed surfaces prevent adherence of dirt and facilitate cleaning.

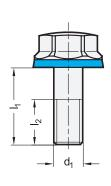
- Stainless Steel Leveling Feet Hygienic Design GN 20 (with Mounting Holes) → Page 26
- Sealing Rings Hygienic Design GN 7600 → Page 29

How to order	1 d ₁
	2 I ₁
	3 Finish
GN 1580-M8-30-PL-E	4 Material (Sealing ring)

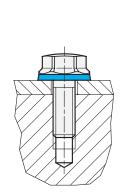
G Ganter Norm[®]

Without shaft





With shaft









U

d ₁	I ₁	l ₁						d ₂	d ₃	k	I ₂	A/F
	Without sl	haft			With shaft	With shaft						
M 5	10	16	-	-	20	-	-	11	11,8	7	16	8
M 6	12	16	20	25	30	-	-	13	13,8	7,5	18	10
M 8	16	20	25	30	40	-	-	16	16,8	8,5	22	13
M 10	20	25	30	-	40	50	-	19	19,8	9,5	26	16
M 12	25	30	-	-	40	50	60	22	22,8	11	30	18
M 16	30	40	-	-	50	60	70	28	28,8	13	38	22

Specification

- Stainless steel AISI 316 L
- Matte finish (Ra < 0,8 μ m) MT
- Polished finish (Ra < 0,8 $\mu\text{m})$ \qquad PL
- Sealing ring
 - H-NBR H Temperature resistant -25 °C to +150 °C - EPDM E
 - EPDM Temperature resistant -40 °C to +120 °C
 - Blue
 - Hardness 85 ±5 Shore A
 - FDA compliant
- Elastomer Characteristics → Page 2158
- Stainless Steel Characteristics → Page 2166
- RoHS

Information

4

3

Stainless steel screws GN 1581 with low-profile head are ideal for use in hygienic areas. The sealed mounting surface enables components to be mounted without dead spaces. The high quality finish as well as the large corner radii and closed surfaces prevent adherence of dirt and facilitate cleaning.

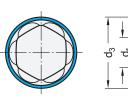
- Stainless Steel Leveling Feet Hygienic Design GN 20 (with Mounting Holes) → Page 26
- Stainless Steel Nuts Hygienic Design GN 1580 → Page 16
- Sealing Rings Hygienic Design GN 7600 → Page 29

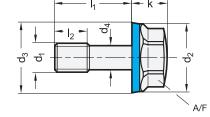
How to order	1	d ₁
	2	l ₁
	3	Finish
GN 1581-M10-50-PL-H	4	Material (Sealing ring)

Stainless Steel Screws

Hygienic Design, Low-Profile Head, with Recessed Stud for Loss Protection





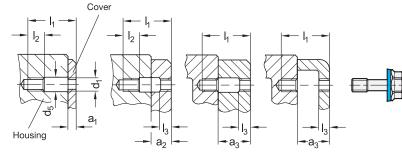


Assembly options









V.	4											
d ₁	l ₁	a 1	a ₂	a ₃	d ₂	d ₃	d ₄ -0,2	d ₅	k	l ₂	I ₃	A/F
M 5	20	2,5-6	6-10,5	10,5-14	11	11,8	4	5,5	7	6	2,5	8
M 5	25	6-11	11-14	14-19	11	11,8	4	5,5	7	6	2,5	8
M 6	25	3-7	7-13	13-17	13	13,8	4,8	6,5	7,5	8	3	10
M 6	30	7-12	12-17	17-22	13	13,8	4,8	6,5	7,5	8	3	10
M 8	30	4-8	8-16	16-20	16	16,8	6,5	8,5	8,5	10	4	13
M 8	40	8-18	18-25	25-30	16	16,8	6,5	8,5	8,5	10	4	13
M 10	40	5-14	14-19	19-28	19	19,8	8,2	10,5	9,5	12	5	16
M 10	50	14-24	24-28	28-38	19	19,8	8,2	10,5	9,5	12	5	16

Specification

0

- Stainless steel AISI 316 L
- Matte finish (Ra < 0.8 μ m) MT
- Polished finish (Ra < 0.8 μ m) PL
- Sealing ring
- H-NBR H Temperature resistant -25 °C to +150 °C - EPDM E
- Temperature resistant -40 °C to +120 °C Blue
- Hardness 85 ±5 Shore A
- FDA compliant
- Elastomer Characteristics → Page 2158
- Stainless Steel Characteristics → Page 2166
- RoHS

On request

• Screws with additional lock washer (Identification no. 2)

Information

3

4

Stainless steel screws GN 1582 with low-profile head are ideal for use in hygienic areas. Due to the d₄ recessed stud, they are easily secured against loss, such as in a cover. Thus the "captivity of the mounting element" according to the Machinery Directive 2006 / 42 / EG is given.

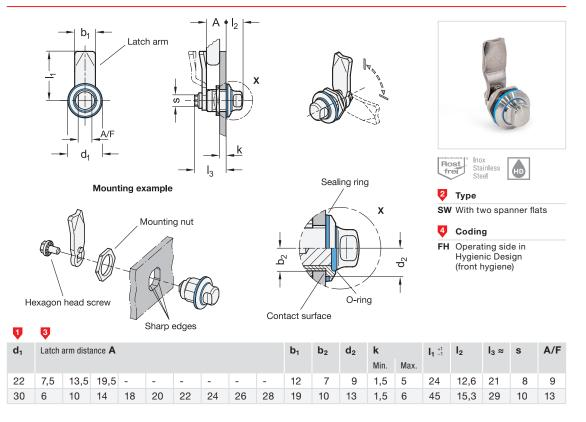
When using, instead of a typical tapped and bore hole, it is necessary to provide tapped bores with a thread d_1 on each of the two elements to be assembled. Additionally, a clearance bore of d_5 on one or both sides must be cut. Depending on the design and required clamping length $a_1 \dots a_3$ of the component being attached, there are a number of assembly options as shown above. Alternatively, securing can also be achieved by an additional lock washer mounted on the thin shank d_4 .

How to order	1	d ₁
	2	I ₁
	3	Finish
	4	Material (Sealing ring)
GN 1582-M10-50-PL-H-1	5	Identification no.

Stainless Steel Latches



Operating Side in Hygienic Design (Front Hygiene)



Specification

- Lock housing Stainless steel AISI 316 L
- Latch arm
- Stainless steel
- AISI 304 for d₁ = 22
- AISI 316 L for d₁ = 30
- Sealing ring / O-ring EPDM
 - Blue, FDA compliant
 - Temperature resistant -40 °C to +120 °C
 - Hardness 85 ±5 Shore A (Sealing ring)
- Hardness 70 ±5 Shore A (O-ring)
- Other parts
 Stainless steel AISI 316 L
- All moving parts lubricated with FDA compliant special grease
- Protection class IP 65
- IP Protection Classes → Page 2153
- Elastomer Characteristics → Page 2158
- Stainless Steel Characteristics → Page 2166
- RoHS

Information

5

Е

Stainless steel latches GN 1150 are intended for use in hygienic areas and meet hygiene requirements on the operating side (front hygiene). The locking mechanism is protected by two seals. At the same time, the high surface quality (Ra < 0.8μ m) and dead-space-free mounting prevent dirt from adhering and facilitate cleaning.

The latches create a secure closure by rotating a maximum of 90° , which positions the latch arm in the locked position behind the frame. Slanted surfaces on the latch arm ensure smooth positioning. Latch arms are available with different bend angles to cover a latch arm distance A from 6 to 28 mm.

The mounting holes in the housing must be at a right angle, free of burrs and without a chamfer. This ensures that the sealing rings will function properly. Stainless steel latches GN 1150 are supplied with loosely enclosed latch arm.

- Stainless Steel Latches Hygienic Design (Full Hygiene) → Page 22
- Sealing Rings Hygienic Design GN 7600 → Page 29





Technical and Assembly Instructions

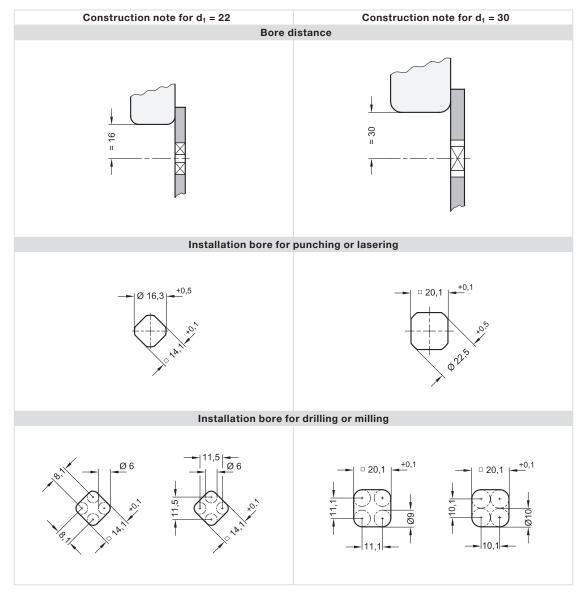
For installation, set a bore diameter in the door, cover or hatch as shown in the outline drawing opposite.

The latch housing is inserted into the installation bore from the front and secured from the back with the mounting nut. Then the latch arm is secured with the hexagon head screw.

In series production, the required installation bore in the door leaf is usually created by punching or laser cutting.

The installation bore diameter can also be created by drilling or milling as shown in the outline drawings.

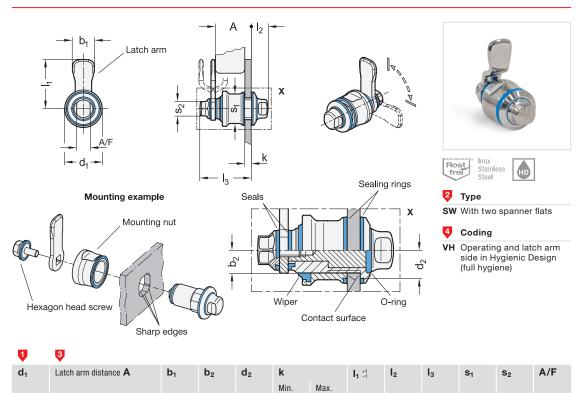
The sheet metal punch GN 123 \rightarrow Page 1267 is also available for small series production and sheet steel with a thickness < 2 mm.



Stainless Steel Latches

Operating and Latch Arm Side in Hygienic Design (Full Hygiene)





Specificatio	n

22

30

- Lock housing Stainless steel AISI 316 L
- Latch arm
- Stainless steel AISI 316
- Seals
- Blue, FDA compliant

33

```
Temperature resistant -40 °C to +110 °C - Sealing rings / O-ring
```

44

20

10

5

- EPDM E Hardness 85 ±5 Shore A (Sealing rings) Hardness 70 ±5 Shore A (O-ring)
- Other seals / Wiper TPU, Hardness 95 ±5 Shore A
- Other parts
 Stainless steel AISI 316 L
- All moving parts lubricated with FDA compliant special grease
- Protection class IP 65
- IP Protection Classes → Page 2153
- Elastomer Characteristics → Page 2158
- Stainless Steel Characteristics → Page 2166
- RoHS

Information

1,5

6

45

13

Stainless steel latches GN 1150 are designed for use in hygiene areas and meet strict hygiene requirements (full hygiene) on the operating and latch arm side due to the special mounting nuts as well as the optimized latch arm and hexagon head screw. The locking mechanism is protected by multiple seals. At the same time, the high surface quality (Ra < 0.8 μ m) and dead-space-free mounting prevent dirt from adhering and facilitate cleaning.

15,3

47

27

13

13

The latches create a secure closure by rotating a maximum of 90° , which positions the latch arm in the locked position behind the frame. Slanted surfaces on the latch arm ensure smooth positioning. Latch arms are available with different bend angles to cover a latch arm distance A from 22 to 44 mm.

The mounting holes in the housing must be at a right angle, free of burrs and without a chamfer. This ensures that the sealing rings will function properly.

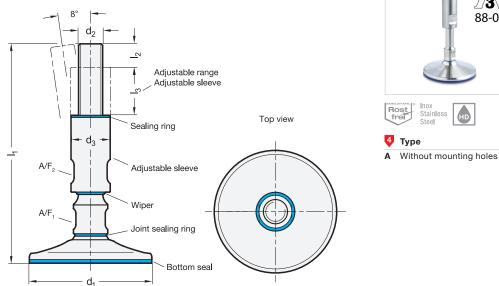
- Technical and Assembly Instructions → Page 21
- Stainless Steel Latches Hygienic Design (Front Hygiene) → Page 20
- Sealing Rings Hygienic Design GN 7600 → Page 29













	-		Joint seali	ng ring)		
V	2	3							
d ₁	d ₂	I ₁		d ₃	I ₂	l ₃	A/F ₁	A/F ₂	Static load in kN (see information)
60	M 12	175	225	25	14	35	17	21	16
60	M 16	175	225	28	19	35	18	22	30
80	M 12	175	225	25	14	35	17	21	16
80	M 16	175	225	28	19	35	18	22	30
80	M 20	185	235	32	24	35	24	27	47
80	M 24	185	235	36	29	35	24	30	67

M 16

M 20

M 24

M 16

M 20

M 24





Specification

- Spindle, adjustable sleeve, foot plate - Stainless steel AISI 304
- Turned
- · Seals, blue, FDA compliant
 - Sealing ring NBR, hardness 70 ±5 Shore A
 - Wiper

TPU, hardness 95 ±5 Shore A - Joint sealing ring

H-NBR, hardness 85 ±5 Shore A - Bottom seal

Silicone, hardness 85 ±5 Shore A

- Elastomer Characteristics → Page 2158
- Stainless Steel Characteristics → Page 2166
- RoHS

Accessory

• Stainless Steel Cover Sleeves Hygienic Design GN 20.1 → Page 28

Information

Stainless steel leveling feet GN 20 without mounting holes are certified according to 3-A Sanitary Standards, Inc. guidelines and are intended for use in hygienic areas.

The bottom seal protects the area beneath the foot plate from dirt. For this, the foot must be pressed down by the weight of the machine. The sealing ring above the adjustment sleeve enables fastening without dead space. Due to the wiper or the ball seal, the moving components are sealed against the environment.

The high quality finish prevents adherence of dirt and facilitates cleaning.

The values listed in the table for static load capacity refer to a purely vertical load in relation to the leveling foot. Under normal operating conditions bending loads or angular loads are not uncommon and result in a reduction of load capacity, which must be taken into consideration.

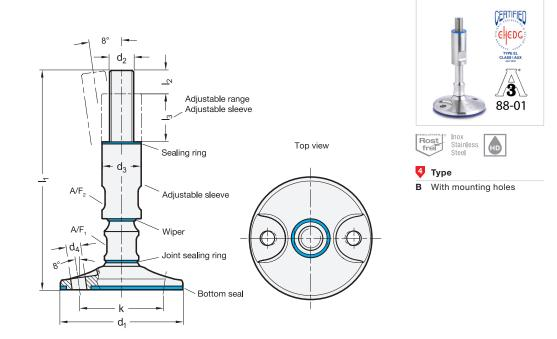
see also...

Stainless Steel Leveling Feet Hygienic Design GN 20

(with Mounting Holes) → Page 26

How to order	1	d ₁
		d ₂
	3	I ₁
GN 20-100-M16-175-A		Туре

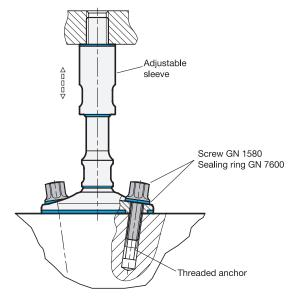




U	2	3									
d ₁	d ₂	I ₁		d ₃	d ₄	l ₂	l ₃	k	A/F ₁	A/F ₂	Static load in kN (see information)
80	M 12	175	225	25	9,5	14	35	55,5	17	21	16
80	M 16	175	225	28	9,5	19	35	55,5	18	22	30
80	M 20	185	235	32	9,5	24	35	55,5	24	27	47
80	M 24	185	235	36	9,5	29	35	55,5	24	30	67
100	M 16	175	225	28	12	19	35	69	18	22	30
100	M 20	185	235	32	12	24	35	69	24	27	47
100	M 24	185	235	36	12	29	35	69	24	30	67
120	M 16	175	225	28	12	19	35	89	18	22	30
120	M 20	185	235	32	12	24	35	89	24	27	47
120	M 24	185	235	36	12	29	35	89	24	30	67



Mounting example



Specification

- Spindle, adjustable sleeve, foot plate - Stainless Steel AISI 304
- turned
- · Seals, blue, FDA compliant
 - Sealing ring NBR, hardness 70 ±5 Shore A
 - Wiper
- TPU, hardness 95 ±5 Shore A - Joint sealing ring
- H-NBR, hardness 85 ±5 Shore A - Bottom seal
 - Silicone, hardness 85 ±5 Shore A
- Elastomer Characteristics → Page 2158
- Stainless Steel Characteristics → Page 2166
- RoHS

Accessory

- Stainless Steel Cover Sleeves
 Hygienic Design GN 20.1 → Page 28
- Stainless Steel Screws Hygienic Design GN 1580 → Page 17

Information

Stainless steel leveling feet GN 20 with mounting holes are certified according to EHEDG and 3-A Sanitary Standards, Inc. guidelines and are therefore ideal for use in hygienic areas.

The bottom seal protects the area beneath the foot plate from dirt. For this, the foot must be screwed on using the fixing holes and compressed accordingly. Hygienic fastenings, e.g. GN 1580 screws and nuts, and the correct position of the mounting holes are essential. The sealing ring above the adjustment sleeve enables fastening without dead space. Due to the wiper or the ball seal, the moving components are sealed against the environment.

The high quality finish prevents adherence of dirt and facilitates cleaning.

The values listed in the table for static load capacity refer to a purely vertical load in relation to the leveling foot. Under normal operating conditions bending loads or angular loads are not uncommon and result in a reduction of load capacity, which must be taken into consideration.

see also...

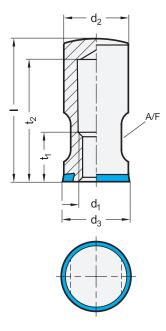
Stainless Steel Leveling Feet Hygienic Design GN 20

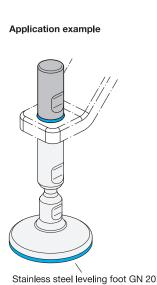
(without Mounting Holes) → Page 24

How to order	1	d ₁
		d ₂
GN 20-120-M16-175-B		l ₁
		Туре

GN 20.1











V	¥						
d ₁	Length I	d ₂	d ₃	A/F	t ₁	t ₂	
M 12	56	25	25,8	19	15,5	50	
M 16	62	28	28,8	22	20,5	55	
M 20	68	32	32,8	27	25,5	60	
M 24	74	36	36,8	30	30,5	65	

Specification

Stainless steel AISI 304

- Sealing ring
 - H-NBR H Temperature resistant -25 °C to +150 °C - EPDM E
 - Temperature resistant -40 °C to +120 °C
 - Blue
 - Hardness 85 \pm 5 Shore A
 - FDA compliant
- Elastomer Characteristics → Page 2158
- Stainless Steel Characteristics → Page 2166
- RoHS

Information

3

Stainless steel cover sleeves GN 20.1 are intended for use in hygienic areas. These cover protruding male threads while also substituting for lock nuts. The sealed mounting surfaces enable fastening without dead spaces. The high quality finish prevents adherence of dirt and facilitates cleaning.

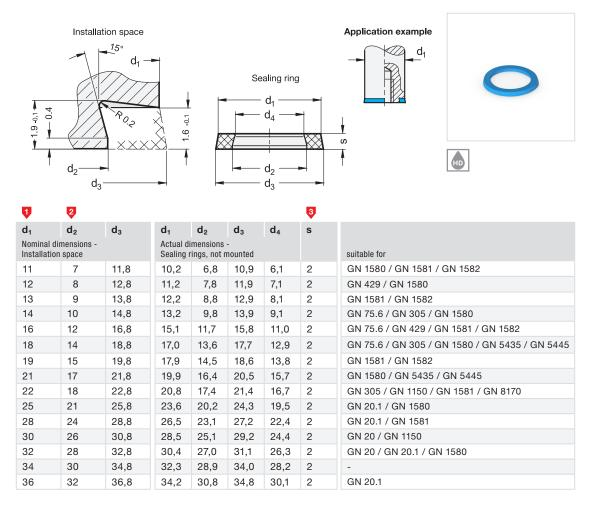
- Stainless Steel Leveling Feet Hygienic Design GN 20 → Page 24 / 26
- Sealing Rings Hygienic Design GN 7600 → Page 29

How to order		d ₁
1 3	2	Length I
GN 20.1-M12-56-H	3	Material (Sealing ring)

GN 7600 Sealing Rings

Hygienic Design





Specification

4 5

Information

 Hydrogenated acrylonitrile HNBR butadiene rubber - Blue - Temperature resistant -25 °C to +150 °C - FDA compliant - Hardness 85 ±5 Shore A 85 Ethylene propylene EPDM diene rubber - Blue - Temperature resistant -40 °C to +120 °C - FDA compliant - Hardness 85 ±5 Shore A 85 Elastomer Characteristics → Page 2158 RoHS


Components with cylindrical mounting surfaces which are installed in hygiene areas can be sealed and mounted without dead spaces using GN 7600 sealing rings. All standard parts equipped and delivered with sealing rings GN 7600 are listed in the table. For replacement, the corresponding sealing rings can be ordered individually.

As delivered, or unassembled, the sealing rings have the "actual dimensions" as stated in the table. To ensure a firm seating and reliable sealing, a corresponding installation space must be provided in the component. This ensures that when the sealing ring is installed, it will be subject to the necessary pressure without excess load. All surfaces which are in contact with the sealing ring should have a minimum surface quality of Ra 0.8 μ m.

How to order	1	d ₁
	2	d ₂
	3	S
	4	Material
GN 7600-12-8-2-HNBR-85	5	Hardness

100% Reliable. Online and Offline.

With over 60,000 standard parts available, Ganter offers the highest possible product availability and uncompromising service - for both large volumes and individual parts. The website www.ganternorm.com not only provides the latest product information but also a convenient webshop.





Otto Ganter GmbH & Co. KG Triberger Straße 3 78120 Furtwangen Germany

Tel.+49 7723 6507-0Mailinfo@ganternorm.com

www.ganternorm.com