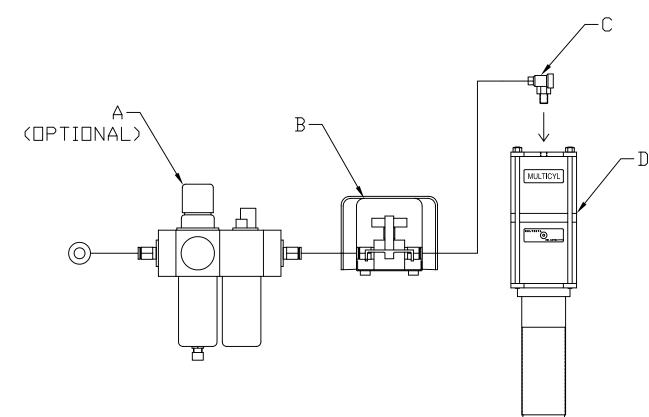
ACP1 AIR CONTROL PACKAGE

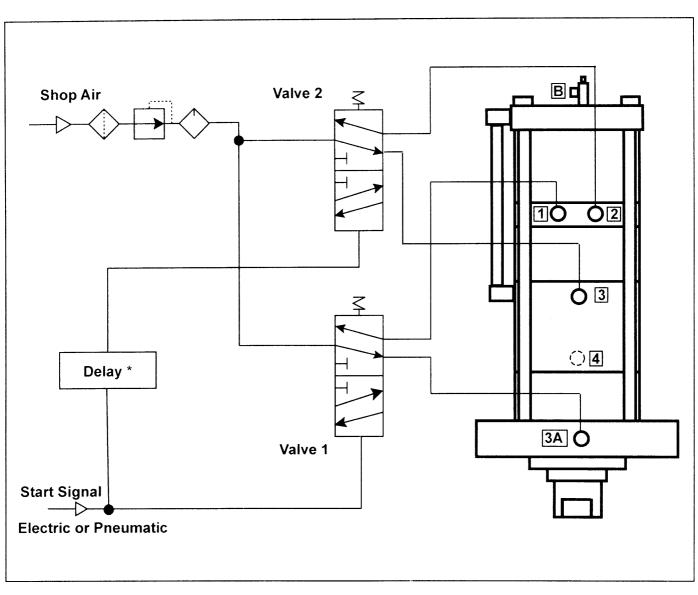
ND.	PART	PART NO.
А	FILTER, REGULATOR, LUBRICATOR	FRL-500
В	FOOT PEDAL	250 F310
С	QUICK EXHAUST	SEU 1/4 DR QE4
D	MULTICYL	MC OR XL





•

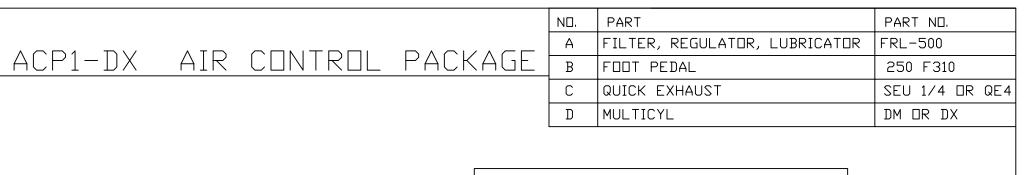
MULTICYL® Inc. 640 Hardwick Road, Unit 5 Bolton, Ontario Canada L7E 5R1 (905) 951-0670 FAX (905) 951-0672

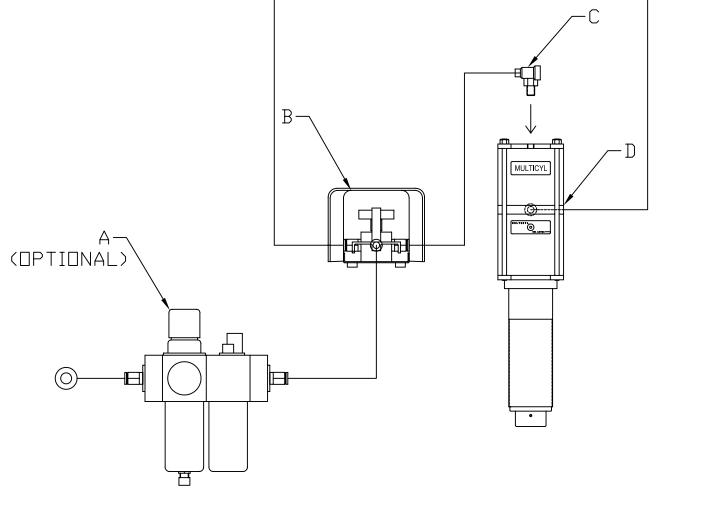


Pneumatic Circuit for Power Boost Cylinders

* DELAY: The Power Stroke (High Pressure) can be initiated in many ways, including time delay, pressure build up, pressure decay or position sensing.

SEQUENCE: The sequence of operation must always be low pressure Approach Stroke first, and then the high pressure Power Stroke.










ACP1 AIR CONTROL PACKAGE

ND.	PART	PART NO.
А	FILTER, REGULATOR, LUBRICATOR	FRL-500
В	FOOT PEDAL	250 F310
С	QUICK EXHAUST	SEU 1/4 DR QE4
D	MULTICYL	MC OR XL





•

MULTICYL® Inc. 640 Hardwick Road, Unit 5 Bolton, Ontario Canada L7E 5R1 (905) 951-0670 FAX (905) 951-0672

